

SCM5B38









Each SCM5B38 Strain Gage input module provides a single channel of Strain Gage input which is filtered, isolated, amplified, and converted to a high level analog voltage output (Figure 1). This voltage output is logic switch controlled, which allows these modules to share a common analog bus without the requirement of external multiplexers.

Strain Gage Input Modules, Wide Bandwidth

The SCM5B modules are designed with a completely isolated computer side circuit which can be floated to ±50V from Power Common, pin 16. This complete isolation means that no connection is required between I/O Common and Power Common for proper operation of the output switch. If desired, the output switch can be turned on continuously by simply connecting pin 22, the Read-Enable pin, to I/O Common, pin 19.

The SCM5B38 can interface to full-bridge or half-bridge transducers with a nominal resistance of 100Ω to $10k\Omega$. A matched pair of bridge-completion resistors (to ±1mV at +10V excitation) allows use of low cost half-bridge or quarter-bridge transducers (Figures 2, 3, 4). The 10kHz bandwidth allows measurement of high speed processes such as vibration analysis.

Strain Gage excitation is provided from the module by a very stable 10V or 3.333V source. The excitation supply is fully isolated, allowing the amplifier inputs to operate over the full range of the excitation voltage. This feature offers significant flexibility in real world applications. Full scale sensitivities of 2mV/V, 3mV/V or 10mV/V are offered as standard. With 10V excitation, this results in ±20mV, ±30mV or ±100mV full scale input range producing ±5V full scale output.

The input signal is processed through a pre-amplifier on the field side of the isolation barrier. This pre-amplifier has a gain-bandwidth product of 5MHz and is bandwidth limited to 10kHz. After amplification, the input signal is chopped by a proprietary chopper circuit. Isolation is provided by transformer coupling,

▶ Features

- Interfaces to 100Ω Thru $10k\Omega$, Full-Bridge, Half-Bridge, or Quarter-Bridge Strain Gages
- · High Level Voltage Output
- · 1500Vrms Transformer Isolation
- ANSI/IEEE C37.90.1 Transient Protection
- · Input Protected to 240VAC Continuous
- Fully Isolated Excitation Supply
- 100dB CMR
- · 10kHz Signal Bandwidth
- ±0.03% Accuracy
- ±0.01% Linearity
- ±1µV/°C Drift
- CSA Certified, FM Approved, CE and ATEX Compliant
- Mix and Match SCM5B Types on Backpanel

again using a proprietary technique to suppress transmission of common mode spikes or surges. The module is powered from +5VDC, ±5%.

Special input circuits on the SCM5B38 module provide protection of the signal inputs and the isolated excitation supply up to 240VAC.

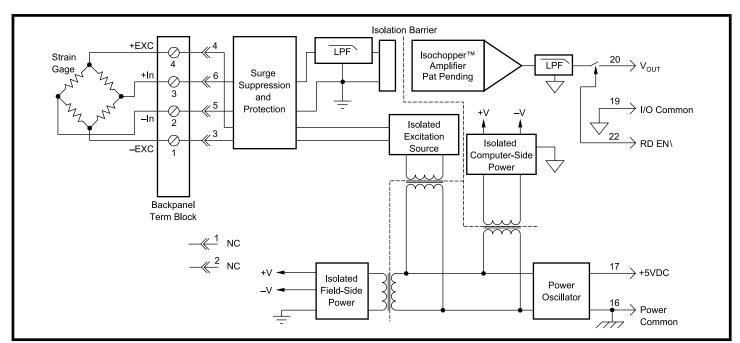


Figure 1: SCM5B38 Block Diagram



Specifications Typical at T_a=+25°C and +5V power

Module	Full Bridge SCM5B38-01,-02,-05,-06,-07	Half Bridge SCM5B38-03,-04
Input Range Input Bias Current Input Resistance Normal Power Off	± 10 mV to ± 100 mV ± 0.3 nA 50 M Ω 40 k Ω	* * *
Overload Signal Input Protection Continuous Transient	40kΩ 240Vrms max ANSI/IEEE C37.90.1	* *
Excitation Output (-02, -04, -05, -07) Load Resistance Excitation Output (-01, -03, -06) Load Resistance Excitation Load Regulation Excitation Stability Half Bridge Voltage Level (-04) Half Bridge Voltage Level (-03) Isolated Excitation Protection Continuous Transient	+10V ±3mV 300Ω to 10kΩ +3.333V ±2mV 100Ω to 10kΩ ±5ppm/mA ±15ppm/°C NA NA NA 240Vrms max ANSI/IEEE C37.90.1	* * * +5V ±1mV +1.667V ±1mV
CMV, Input to Output Continuous Transient CMR (50 or 60Hz) NMR (-3dB at 10kHz)	1500Vrms max ANSI/IEEE C37.90.1 100dB 120dB per Decade above 10kHz	* * *
Accuracy ⁽²⁾ Nonlinearity Stability Input Offset Output Offset Gain	±0.03% Span ±0.01% Span ±1µV/°C ±40µV/°C ±25ppm of Reading/°C	* * * *
Noise Input, 0.1 to 10Hz Output, 100kHz	0.4µVrms 10mVp-p	2µVrms *
Bandwidth, -3dB Rise Time, 10 to 90% Span Setting Time, to 0.1%	10kHz 35µs 250µs	* * *
Output Range Output Resistance Output Protection Output Selection Time (to ±1mV of V _{OUT}) Output Current Limit	See Ordering Information 50Ω Continuous Short to Ground $6\mu s$ at $C_{load} = 0$ to $2000pF$ $\pm 8mA$	* * * *
Output Enable Control Max Logic "0" Min Logic "1" Max Logic "1" Input Current "0,1"	+0.8V +2.4V +36V 0.5µA	* * *
Power Supply Voltage Power Supply Current	+5VDC ±5% 170mA Full Exc. Load, 70mA No Exc. Load	*
Power Supply Sensitivity Mechanical Dimensions (h)(w)(d)	±2µV/% RTI ⁽³⁾ 2.28" x 2.26" x 0.60" (58mm x 57mm x 15mm)	*
Environmental Operating Temperature Range ATEX Group II, Category 3 Storage Temperature Range Relative Humidity Emissions EN61000-6-4 Radiated, Conducted Immunity EN61000-6-2 RF ESD, EFT, Surge, Voltage Dips	-40°C to +85°C -20°C to +40°C -40°C to +85°C 0 to 95% Noncondensing ISM, Group 1 Class A ISM, Group 1 Performance A ±0.5% Span Error Performance B	* * * * * * * *

Ordering Information

Model (10kHz)	Input Bridge Type	Input Range	Excitation	Sens.	Output Range [†]
SCM5B38-01	Full	-10mV to +10mV	+3.333V	3mV/V	1, 2
SCM5B38-02	Full	-30mV to +30mV	+10.0V	3mV/V	1, 2
SCM5B38-03	Half	-10mV to +10mV	+3.333V	3mV/V	1, 2
SCM5B38-04	Half	-30mV to +30mV	+10.0V	3mV/V	1, 2
SCM5B38-05	Full	-20mV to +20mV	+10.0V	2mV/V	1, 2
SCM5B38-06	Full	-33.3mV to +33.3mV	+3.333V	10mV/V	1, 2
SCM5B38-07	Full	-100mV to +100mV	+10.0V	10mV/V	1, 2

†Output Ranges Available

Output Range	Part No. Suffix	Example
15V to +5V	NONE	SCM5B38-01
210V to +10V	D	SCM5B38-01D

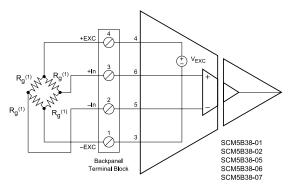


Figure 2: Full Bridge Connection

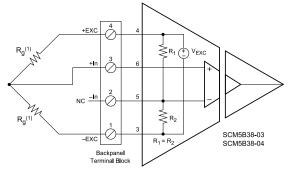


Figure 3: Half Bridge Connection

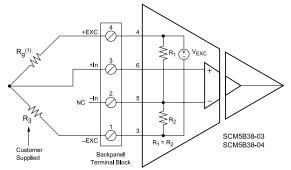


Figure 4: Quarter Bridge Connection

NOTES

*Same as -01, -02, -05, -06, -07 modules.

(1) Strain element. (2) Includes nonlinearity, hysteresis and repeatability. (3) Referenced to input.