Gantner

Module for Measuring Electrical Power

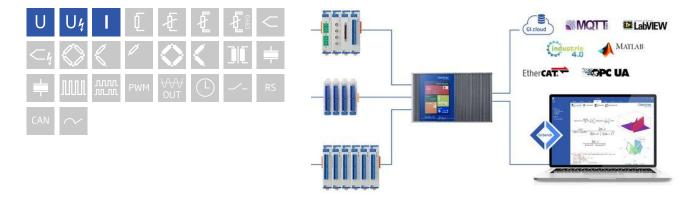
Q.brixx XE is a new addition to the Q.series product family - the ideal EtherCAT DAQ solution for on-the-go applications in potentially harsh environments. Q.brixx XE DAQ systems consist of up to 10 measurement modules capable of up to 100 kHz sampling per channel and an integrated EtherCAT bus coupler providing short cycle times and low jitter for accurate synchronization, all within a robust aluminum housing capable of withstanding severe shock and vibration without sacrificing performance.

- DC (distributed clock) for data synchronization
- FoE (file access over EtherCAT, ETG.1000.5) and CoE (CAN over EtherCAT, ETG.50001.1)
- Electromagnetic Compatibility according to EN61000-4 and EN55011
- Power supply 10 ... 30 VDC
- Configurable PDO mapping to optimize the data throughput



# Key Features

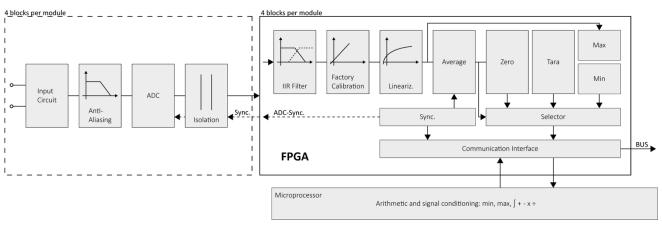
- 4 voltage input channels
  2 inputs for voltage measurement
  measuring ranges ±40 V, ±120 V, ±400 V, ±1200 V
  2 inputs for current measurement via shunt resistors measuring ranges
  ±80 mV, ±240 mV, ±800 mV, ±2400 mV
- Signal conditioning linearization, digital filter, average, scaling, min/max storage, RMS, alarm
- Fast high accuracy digitalization
  24 bit ADC, 100 kHz sample rate per channel
- Galvanic isolation channel to channel to power supply and to interface
- Categories
  1000 V CAT II and 600 V CAT III





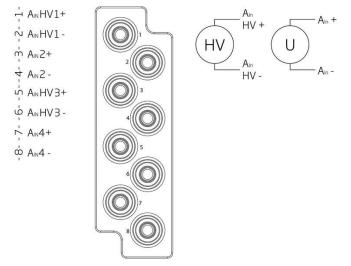
Module for Measuring Electrical Power

# **Block diagram**



# **Technical Data**

## Terminal assignment High Voltage Banana



#### Analog Inputs

Channels	4
Isolation voltage	1200 VDC continuous, channel to channel to power supply channel to bus <sup>1</sup>

<sup>1</sup> High voltage lifetime (TDDB E Model). Time to fail approx.. 4 years at 1200 VDC and 60 °C continuous

# Measurement Mode Voltage Al1 + Al3

Range	± 1200 V	±400 V	±120 V	±40 V
Accuracy	± 300 mV	±100 mV	± 30 mV	±10 mV
Resolution	300 μV	100 µV	30 µV	10 µV
Long-term offset stability	30 mV / 24 h	10 mV / 24 h	3 mV / 24 h	1 mV / 24 h
	100 mV / 8000 h	30 mV / 8000 h	10 mV / 8000 h	3 mV / 8000 h
Offset temperature influence	100 mV / 10k	30 mV / 10 k	10 mV / 10 k	3 mV / 10
temperature influence	0.025 % / 10K	-	-	0
Input impedance	> 10 MΩ			



Module for Measuring Electrical Power

# Measurement Mode Voltage AI2 + AI4

		i	1	1
Range	± 2.4 V	± 800 mV	± 240 mV	± 80 mV
Accuracy	± 600 μV	± 200 μV	± 60 μV	± 20 μV
Resolution	600 nV	200 nV	60 nV	20 nV
Long-term offset stability	60 µV / 24 h	20 µV / 24 h	6 μV / 24 h	2 µV / 24 h
	200 µV / 8000 h	60 µV / 8000 h	20 µV / 8000 h	10 µV/8000 h
Offset temperature influence	200 µV / 10k	60µV/10k	20µV/10k	10 µV / 10 k
temperature influence	0.025 % / 10K	9	2	
Input impedance	> 100 MΩ			

## Measurement Mode Current

	range	max. error	resolution
	±2400 mV	±600 μV	600 nV
Via Shunt Channel 2 and 4	±800 mV	±200 μV	200 nV
	±240 mV	±60 μV	60 nV
	±80 mV	±20μV	20 nV
Long-term drift	<20 µV / 24 h	<200 µV / 8000 h	
<b>T</b>	Offset drift	Gain drift	
Temperature influence	<50 µV/10 K	<0.02 % / 10 K	

## Analog/Digital-Conversion

Resolution	24-bit
Update rate	100 kHz
Modulation method	Sigma-Delta
Anti-aliasing filter	20 kHz, 3rd order
Digital filters	Infinite impulse response (IIR), low-pass, high-pass, band-pass, Butterworth or Bessel (2nd, 4th, 6th or 8th order), frequency range 0.1 Hz to 10 kHz (adjustable via software)
Averaging	configurable or automatic according to the selected data rate

# Communication Interface EtherCAT

Electrical standard	RS-485, 2-wire
Protocols	EtherCAT (LVDS)

## Power Supply

Input voltage	10 to 30 VDC, overvoltage and overcurrent protection
Power consumption	approx 2 W
Input voltage influence	<0.001 %/V

#### Environmental

Operating temperature	-20°C to +60°C
Storage temperature	-40°C to +85°C
Relative humidity	5 % to 95 % at 50°C, non-condensing
Pollution degree	1

# Module for Measuring Electrical Power



#### Remarks

Are subject to a warm-up period of at least 45 minutes

in a controlled electromagnetic environment<sup>1</sup>

With configuration: Low-pass 10Hz<sup>2</sup>

Specifications subject to change without notice

 $^{\rm 1}\,$  according to EN 61326 2006: appendix B

<sup>2</sup> according to EN 61326 2006: appendix A

## High Voltage Warnings



- Attention! High voltage device! Danger to life and health in case of non regular use.
- Only special and sufficient educated persons are permitted to handle this device only.
- All metal housing parts must be safe and permanently connected to protected earth PE.
- Only contact protection plugs and cables may be used. All parts must be approved for voltages up to 1200 VDC.
- During installation, the whole system must be without voltage and safely be disconnected from the mains.
- All relevant safety regulations must be considered.
- Do not operate with damaged casing.

Base is the european standard EN61010-1

#### **Mechanical Information**

Material	Aluminum
Measurements (W x H x D)	30x 137 x 160mm
Weight	approx. 500 g
Protection class	IP40

#### Ordering Information

Article number 568835

#### Gantner Instruments

Austria | Germany | France | Sweden | India | USA | China | Singapore Montafonerstraße 4 · A - 6780 Schruns · T + 43 55 56 · 77 463 - 0 office@gantner-instruments.com www.gantner-instruments.com