

Thermocouple and Low Voltage Measurement Module

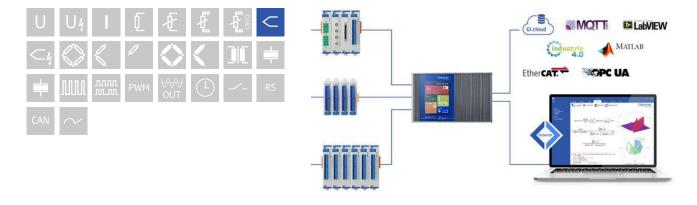
Q.bloxx XE is a new addition to the Q.series product family - the ideal EtherCAT DAQ solution for widely distributed installations that require higher performance and custom sensor terminations. Q.bloxx XE measurement modules possess integrated signal conditioning and arithmetic functions, packaged in modular, DIN Rail mountable enclosures that easily snap together for system expansion and are capable of measuring up to 100 kHz per channel with short cycle times and low jitter for accurate synchronization.

- RS-485, 2-wire, EtherCAT (LVDS)
- FoE (file access over EtherCAT, ETG.1000.5) and CoE (CAN over EtherCAT, ETG.50001.1)
- Configurable PDO mapping to optimize the data throughput
- Electromagnetic Compatibility according to EN61000-4 and EN55011
- Power supply 10 ... 30 VDC and DIN rail mounting (EN60715)



Key Features

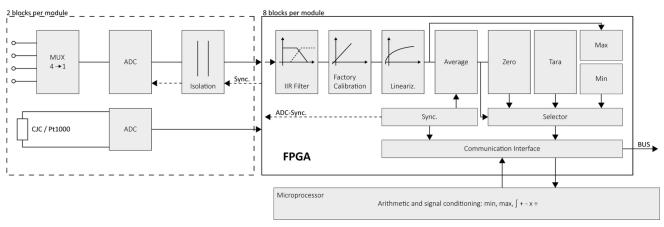
- 8 analog input channels thermocouple (type K), voltage (±80 mV)
- High-accuracy digitization
 24-bit ADC, 100 Hz sample rate per channel, 50/60 Hz mains rejection
- Automatic linearization correction optimal position of the interpolation points adjusted to the input range
- Simplified wiring direct connectivity with mini-TC plugs, built-in cold junction compensation
- 3-Way galvanic isolation
 Channel to channel, channel to power supply and bank
- Electromagnetic compatibility (EMC) according to IEC 61000-4 and EN 55011





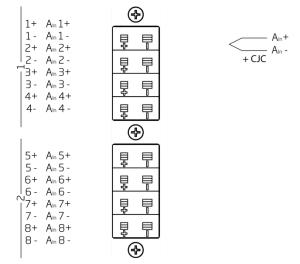
Thermocouple and Low Voltage Measurement Module

Block diagram



Technical Data

Terminal assignment thermocouple type K



Analog Input

Channels	8	
Input impedance	>10 MΩ	
Isolation voltage	e 100 VDC channel to channel	
	500 VDC to power supply, channel to bus ¹	

¹ noise pulses up to 1000 VDC, continuous up to 250 VDC

Voltage Measurement

Input range	±80 mV	
Margin of error	±10 µV	
Resolution	10 nV	
Long-term stability	<1 µV / 24 hrs	<10 µV / 8000 hrs
Temperature drift	<20 µV / 10 K Offset drift	< 0.02 % / 10 K Gain drift
Signal-to-noise ratio	>100 dB at 100 Hz	



Thermocouple and Low Voltage Measurement Module

Thermocouple Measurement

Deviation in the relevant Temperature	Туре	Set measuring range	margin of error	
range	Туре К	-270°C to 1372°C	-250°C to -100°C	< ±2°C
The specifications are valid with			-100°C to 1372°C	< ±1°C
enabled mains frequency rejection 50		-200°C to 1200°C	-200°C to -100°C	< ±1.5°C
Hz resp. 60 Hz			-100°C to 1200°C	< ±0.8°C
Long-term drift	<0.025°C/24 h		<0.05°C/8000 h	
Temperature influence	Offset drift		Gain drift	
	<0.05°C/10 K		<0.02%/10K	
Uncertainty CJC	<0.3℃			

Analog-to-Digital Conversion

Resolution	24-bit
Sample rate	100 Hz per channel fast mode 10 Hz per channel with 60 Hz mains frequency rejection 6 Hz per channel with 50 Hz mains frequency rejection
Modulation method	sigma-delta
Digital filters	Infinite impulse response (IIR), low-pass, Butterworth or Bessel (2nd, 4th, 6th or 8th order), frequency range 0.1 Hz to 10 Hz (adjustable via software)
Averaging	configurable or automatic according to the user-defined data rate

Communication Interface EtherCAT

Electrical standard	RS-485, 2-wire
Protocols	EtherCAT (LVDS)

Input Power

Input voltage	10 to 30 VDC, overvoltage and overcurrent protection	
Power consumption	2 W (approx.)	
Input voltage influence	<0.001 % / V	

Environmental Specifications

Operating temperature	-20°C to +60°C
Storage temperature	-40°C to +85°C
Relative humidity	5 - 95 % at 50°C (non-condensing)

Remarks

Are subject to a warm-up period of at least 45 minutes	
in a controlled electromagnetic environment ¹	
With configuration: Low-pass 10Hz²	
Specifications subject to change without notice	

¹ according to EN 61326 2006: appendix B

 $^{\rm 2}\,$ according to EN 61326 2006: appendix A



Thermocouple and Low Voltage Measurement Module

Mechanical information

Material	Aluminum and ABS
Measurements (W x H x D)	30x 145 x 135mm
Weight	approx. 500 g
Protection class	IP20

Ordering Information

Article number 506928

Gantner Instruments

Austria | Germany | France | Sweden | India | USA | China | Singapore Montafonerstraße 4 · A-6780 Schruns · T +43 55 56 · 77 463-0 office@gantner-instruments.com www.gantner-instruments.com