



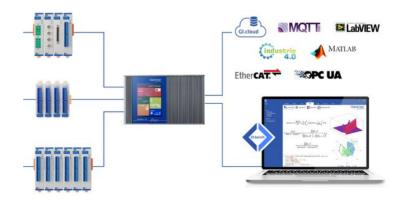
Q.brixx brings the performance and functionality of Q.bloxx into a scalable, portable, and rugged form factor. Q.brixx DAQ systems can consist of up to 16 measurement modules and an integrated, high-performance controller for communication, control, and data logging purposes. With a robust aluminum housing capable of withstanding severe shock and vibration, Q.brixx is ideal for on-the-go applications in potentially harsh environments.

- Ectromagnetic compatibility according EN 61000-4 and EN 55011
- Robust and reliable stable and compact aluminum housing, easy to carry
- Power supply 10 ... 30 VDC
- Temperature range -20 up to +60°C
- High density and flexibility
 up to 16 modules in one system in any constellation



Key Features

- High-performance controller for high-speed data acquisition 100 kHz with 8 channels, 10 kHz with 128 channels
- Scalable to 64 DAQ modules
 4 UARTs for connecting 4 x 16 DAQ modules
- Configurable Ethernet interface
 1 GiqE, TCP/IP, UDP, Modbus TCP, ASCII, web client and server
- Fieldbus interfaces EtherCAT Slave, CAN bus, CAN-FD, 2 x USB 2.0
- 6 Digital inputs
 status, frequency measurement, pulse counting, PWM measurement, and encoder input for measurement synchronization
- Internal high-speed data buffer
 500 MByte (SRAM) and 4 GByte (Flash), expandable via USB (1 Msample/s)
- Multi-Controller Synchronization IRIG-B with an accuracy of ±1 μs
- PAC functionality with extensive library
 PID controllers, process control, data logging, transfer functions, mathematics, Boolean combinations, and function generators





Controller with PAC functionality

Technical Data

Microcontroller

Туре	Intel Atom® Processor Z530 (1.60 GHz)
SRAM	1 GB (500 MB available for data storage)
Flash memory	4 GB
Real-time clock	battery buffered
Watchdog	programmable
Operating system	RTLinux

Ethernet

Frame size	2048 Byte (512 variables read and 512 variables write)
Baud rate	1 Gbps
Data transfer rate	16 MB/s, online or block transfer (32 variables at 100 kHz)
Protocols	TCP/IP, UDP, Modbus TCP (Master and Slave), ASCII, High Speed Port
Isolation voltage	500 VDC

EtherCAT Slave

Specification	ETG.2000 EtherCAT Slave Information
Frame size	1024 bytes (253 variables read and 253 variables write)
Baud rate	100 Mbps
Cycle time	≥100 µs
Isolation voltage	500 VDC

CAN bus

Channels	1
Electrical standard	CAN2.0
Baud rate	1 Mbps
Configuration	CAN DBC files
CAN-FD	Optional, with USB-Adapter

Module Slave Interface (UART)

Channels	4 UARTS
Baud rate	9.6 kbps to 48 Mbps (100.000 measurements/s)
Max. slave modules	16 per UART
Isolation voltage	500 VDC

USB

Channels	2
Specification	USB 2.0
Data transfer rate	4 MB/s (1 Msample/s)



Controller with PAC functionality

Digital Inputs

Channels	6
Mode(s) of operation	status, frequency measurement, pulse counting, PWM measurement, encoder input for measurement synchronization
Logic voltage	<1 VDC (Low) >3.5 VDC (High)
Input voltage	30 VDC max.
Input current	1.5 mA max.

Multi-Controller Synchronization

Protocol	IRIG-B
Accuracy	1μs
Electrical standard	ANSI/TIA/EIA-485-A, 2-wire

Input Power

Input voltage	10 - 30 VDC, overvoltage and overcurrent protection
Power consumption	12 W (approx.)

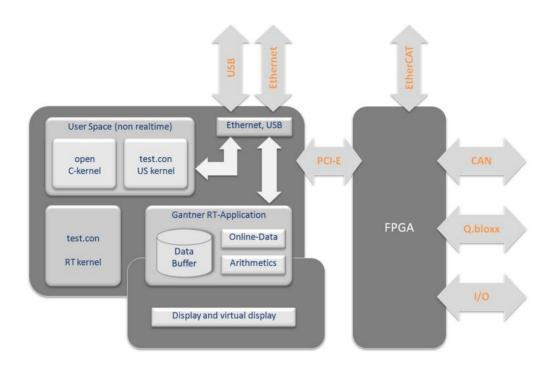
Environmental Specifications

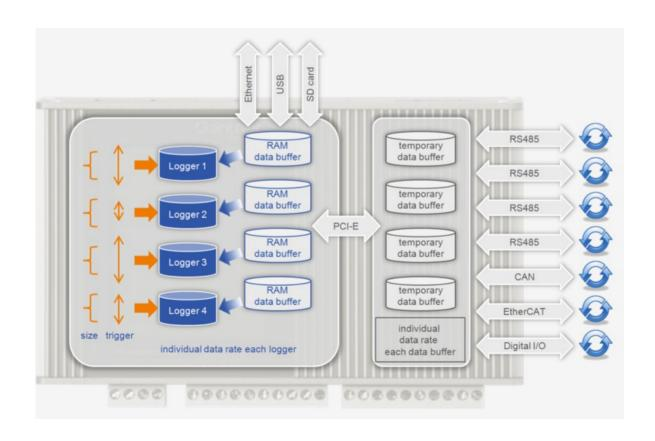
Electromagnetic compatibility	according to IEC 61000-4 and EN 55011
Operating temperature	-20°C to +60°C
Storage temperature	-40°C to +85°C
Relative humidity	5 - 95 % at 50°C (non-condensing)



Controller with PAC functionality

Functional Diagram







Controller with PAC functionality

Software Add-On

Matlab	Available for 32/64-bit Versions, read buffer data
DasyLab	For DasyLab Versions > = 15, read buffer data, read/write online values
LabView	For Versions > =2016 (older versions per request), Available in 32/64-bit, read buffer data, read/write online values
test.con	Simple graphical programming for edge computing devices

Plug-ins

Available Plug-ins need Gl.monitor for configuration, output files can be send automatically to configured receivers	
Rainflow	Cycle counting algorithm Rainflow HCM according to Colormann Seeger with matrix in .scv format
FFT	Frequency analysis with selectable window type, frequency range and channels of bins (resolution)
	with output in .scv format

Mechanical Information

Material	Aluminum
Measurements (W x H x D)	135 x 125 x 155 mm
Weight	approx. 400 g

Ordering Information

Article number	898138

Gantner Instruments

Austria | Germany | France | Sweden | India | USA | China | Singapore Montafonerstraße 4 · A-6780 Schruns · T +43 55 56 · 77 463-0

office@gantner-instruments.com www.gantner-instruments.com